


# Water Management Technical Feedback Meeting

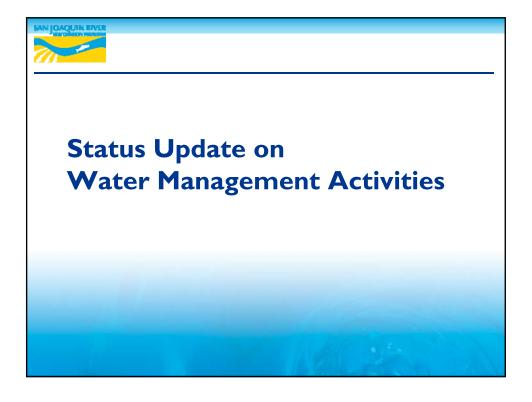
September 4, 2009 Visalia, CA



## **Agenda Overview**

- Comments on Meeting Notes (10 min.)
- Status Update on Water Management Activities (10 min.)
- Interim Flow Recapture (20 min.)
- Restoration Flow Guidelines (20 min.)
- MC/FKC Capacity Correction Update (20 min.)
- Public Comment (5 min.)
- Agenda for Next Meeting (5 min.)







## **Water Management Activities**


- Restoration Flow Guidelines
- 16(a) Recapture & Recirculation
- 16(b) & Recovered Water Account
- Part III Guidelines
- Interim Flow Water Rights Petition
- Madera/Friant-Kern Canal Capacity Correction
- Friant-Kern Canal Pump-Back Facilities
- Water Transfers



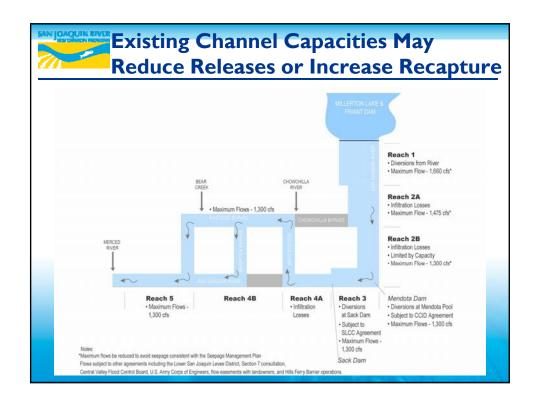
#### **Interim Flow Water Right Petition**

- Petition was submitted
- 2 Letters of Support
- 2 Protests
  - SLDMWA and Westlands
  - Exchange Contractors
- Releases scheduled for October Ist





Fall Interim Flows – RA Recommendation						
Interim Flow Start Date / Duration	Riparian Release (cfs)	Interim Flow Release (cfs)	Total Release from Friant Dam (cfs)	Volumes (af)		
October 1st - October 30th	160	190*	350	20,826		
October 31 <sup>st</sup> – November 13 <sup>th</sup>	130	570*	700	19,438		
November 14 <sup>th</sup>	120	210*	330	654		
November 15 <sup>th</sup> – November 20 <sup>th</sup>	120	0	120	1,428		
		Total Release Volume:		42,347		
* Maximum flow available	e for Re	capture	CA.			

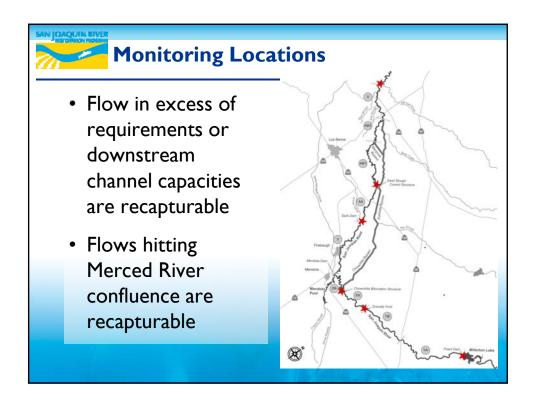


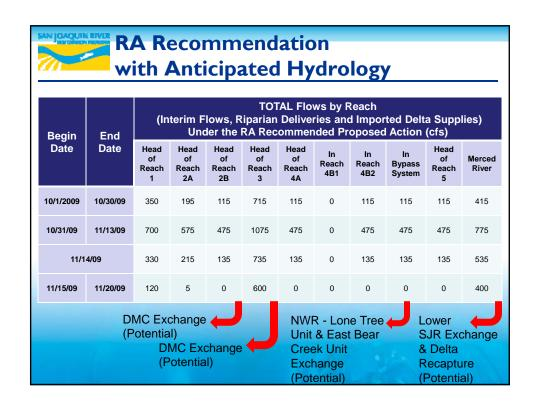


- Blunt-Nosed Leopard Lizard
  - Flows in the Eastside and Mariposa bypasses could be impacted by the results of preflow release surveys
- Vernal Pools, Delta Button-Celery, & Alkali Sinks
  - Surveys during Interim Flow release periods in the Eastside and Mariposa bypasses will determine the need for reductions in flows or increases in recapture rates
- Delta Fish Species
  - Temperature monitoring at Merced confluence to determine the need to reduce Interim Flow releases or increase recapture rates
  - Ongoing consultation with USFWS, NMFS & DFG on recapture at Jones & Banks pumping plants




# **Interim Flow Recapture**





Recapturable Fall Interim Flows – RA Recommendation						
Interim Flow Start Date / Duration	Riparian Release (cfs)	Interim Flow Release (cfs)	Total Release from Friant Dam (cfs)	Volumes (af)		
October 1st - October 30th	160	190*	350	20,826		
October 31 <sup>st</sup> – November 13 <sup>th</sup>	130	570*	700	19,438		
November 14 <sup>th</sup>	120	210*	330	654		
November 15 <sup>th</sup> – November 20 <sup>th</sup>	120	0	120	1,428		
		Total Release Volume:		42,347		
* Maximum flow availabl	e for Re	capture	CA.			



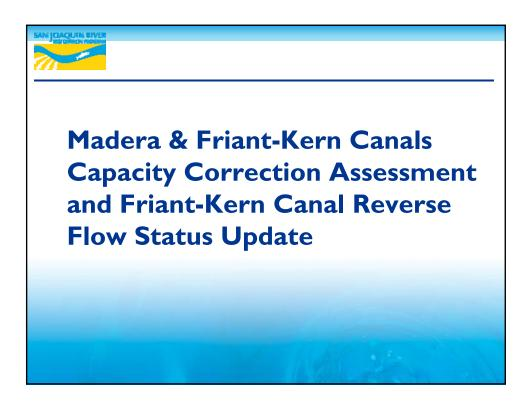


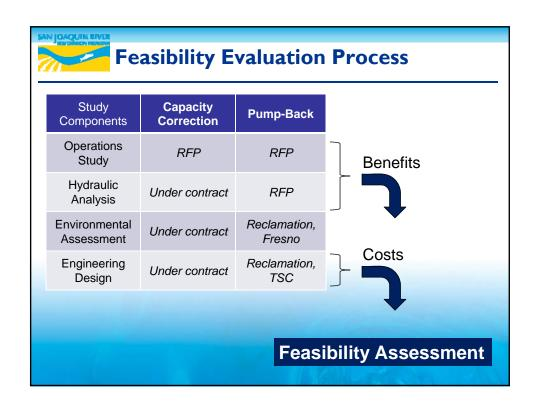
## **Restoration Flow Guidelines**



## **Restoration Flow Guidelines**

- Line-by-line Briefing, 29th Jul.
- Line-by-line Briefing, 4<sup>th</sup> Aug.
- Consultation on Tabled Topics, 3<sup>rd</sup> Sept.
- Issues requiring further discussion have been framed.
- An updated RFG draft will proceed on remaining topics.







#### **Pump-Back Progress**

- Blunt Nosed Leopard Lizard fall surveys in the Poso Creek area are currently being conducted by biology consultant
- Reclamation site visit to White River Check (potential pump-back location)
- A bid proposal for pump-back operations and hydraulic modeling is currently being evaluated



#### **Capacity Correction Progress**

- As-Built hydraulic model completed
- A model which uses operational data as hydraulic inputs is expected next week
- Bathymetric survey data will be used during the final calibration of the model
- Consultation with FWA and MCWPA will be arranged following the first round of calibration~ September 28



## **Public Comment**



# **Agenda for Next Meeting**

- Date & Time: October 2, 2009, 8:30am
- Tentative Agenda:
  - 16(a)
  - Water Transfer Provisions
  - RFG
  - Part III Guidelines
  - MC/FKC Capacity Correction Update